

# **funny menkey** LESSON 6


UNIT5









### Listen and write the number.






## **SPEAKING**



### **Look at the picture.** Ask and answer. climb / eat / sleep / watch / run







**EXAMPLE:** 

+ Is the monkey eating in Picture c?
=> No, it isn't. It's climbing.



### THE ARCHER GIRL

STION

•













#### Writing: About me!

We use quotation marks to show that someone is speaking.

"I can help you," says the mouse.

#### **3** Write the quotation marks.

1 "Thank you," says the lion.

3 I'm your new teacher, says Mr. Khang.

2 I'm Linh, says the girl.4 These are your desks, he says.



## Write 3 things your teacher says. Use quotation marks.

### Example: "Sit down, please," says my teacher.

# Workbook time!!!



